



# Medical Examiners Commission

# 2007

# ANNUAL REPORT

Published July 2008

Stephen J. Nelson, M.A., M.D. Chairman

Bruce A. Hyma, M.D. • Honorable Mark E. Kohl, J.D. • Sheriff Grady C. Judd Mariana Caballero, L.F.D. • Ken Jones • Honorable Robert J. Krauss, J.D.

## From the Chairman of the Medical Examiners Commission

On behalf of the Medical Examiners Commission, as its Chairman, I am pleased to submit this annual report to Governor Crist and to the Florida Legislature, "...setting forth the activities and findings of the several district medical examiners" as required by law. A copy of this annual report is also made available to each Board of County Commissioners, since county government is the sole source of funding for Florida's 24 medical examiner districts.

2007 included cases that brought national attention to the Florida Medical Examiner System.

The Medical Examiners Commission welcomed State Attorney Mark E. Kohl and District 11 Medical Examiner Bruce Hyma, M.D. to the Commission in 2007. Mr. Kohl will represent state attorney concerns and Dr. Hyma will represent medical examiner concerns as provided by statute. Mr. Kohl replaced State Attorney Bruce Colton and Dr. Hyma replaced Jon R. Thogmartin, M.D. on the Commission.

The Report of Drugs Identified in Deceased Persons continues to include highly sought after information. Due to the rising number of methadone related deaths, the United States Government Accountability Office met with Commission Staff to gather research for prevention, education and treatment. This unique report continues to display the unfortunate yet increasing abuse of both prescription and illicit drugs. Furthermore, the report assists Florida's state and local agencies in allocating and focusing its resources. Our staff continues in its close working relationship with Director Bill Janes in the Governor's Office of Drug Control.

The Medical Examiners Commission continued in a joint initiative to identify unidentified deceased cases in Florida. The Florida Department of Law Enforcement and the 24 Medical Examiner districts are working together to resolve the more than 600 unidentified deceased cases reported in our state. With new technology and advances in forensic science, the initiative is constantly evolving. This movement has welcomed ideas from the medical examiner offices and will continue to encourage participation to reduce the backlog of cases.

Stephen J. Nelson, M.A., M.D., F.C.A.P. Chairman, Medical Examiners Commission

# TABLE OF CONTENTS

		Page
Table of Cont	ents	1
	Appointments	
	cal Examiner Reappointments of Districts 8, 9, 10, and 12	
	niner Districts 11 & 13	
	cal Examiner Resignation from District 5	
	Disciplinary Action	
	e and Drug Control Council	
State Child Fa	ntality Review Committee	4
	ttional Conference	
Methodology.		5
Table I	2007 District Demographics and Annual Workload Activity Reports	6
Table Ia	Workload by Depth of Examination	
Table II	Cases Accepted Related to District Populations	
Table III	Autopsies Related to Total Deaths, Population, and Violent Deaths	
Table IV	Percent of Medical Examiner Cases Autopsied	
Table V	Ranking of Violent Death Rates	
Table VI	Ranking of Districts by Numbers of Violent Deaths	11
Table VII	District Death Rates as Related to Autopsy Rates	
Table VIII	Fifteen Year Comparison of SIDS Deaths	12
Table IX	Fifteen Year Comparison of Violent Death Rates	13
Chart Ia	Medical Examiner Jurisdiction	14
Chart Ib	Medical Examiners Workload 2007.	14
Chart IIa	Violent vs. Non-Violent Deaths	15
Chart IIb	Violent Death Workload	15
Chart IIIa	Autopsy Workload as Percent of Total Deaths	16
Chart IIIb	Autopsy Workload as Percent of Deaths Referred to Medical Examiners	16
Chart IIIc	Autopsy Workload as Percent of Deaths Accepted	16
Chart IVa	Workload by Depth of Examinations- Homicide	17
Chart IVb	Workload by Depth of Examinations - Suicide	17
Chart IVc	Workload by Depth of Examinations - Undetermined	17
Chart IVd	Workload by Depth of Examinations - Accident: Motor Vehicle	17
Chart IVe	Workload by Depth of Examinations - Accident: Non-Motor Vehicle	17
Chart IVf	Workload by Depth of Examinations - Natural	
Chart V	Historical Workload - Cases Referred to Medical Examiners	
Appendix 1	Medical Examiners Commission	19
Appendix 2	District Medical Examiners	20
Appendix 3	Associate Medical Examiners	21
Appendix 4	Map of Florida Depicting Medical Examiners Districts	
Appendix 5	Medical Examiners Commission Term Schedules	
Appendix 6	District Medical Examiners Term Schedules	24

## INTRODUCTION

The Medical Examiners Act, Chapter 406, Part I, Florida Statutes, was enacted by the 1970 Legislature in order to establish minimum and uniform standards of excellence in statewide medical examiner services. Section 406.02(4)(a), Florida Statutes, requires a report to the Governor and Legislature, correlating and setting forth the activities and findings of the district medical examiners. This report is submitted in compliance with the requirement cited above and illustrates the direction taken by the Medical Examiners Commission during 2007 to ensure the maintenance of an effective and viable program of medical examiner services throughout Florida.

#### **SUMMARY**

Medical examiners in Florida continue to have oversight over approximately two-thirds of the deaths in Florida (See Charts Ia and Ib). Of the almost 169,000 deaths in the state of Florida in 2007, 110,037 deaths came under medical examiner jurisdiction. While most of these (87,532 deaths or approximately 70%) were for the review of cremation requests, medical examiners accepted jurisdiction pursuant to Florida Statutes of 22,505 (18%) deaths. Forensic autopsies were performed on 16,746 individuals before the death certificate was signed by the medical examiner.

The manner of death (See Table Ia) is a very important determination that is made by the medical examiner. Natural deaths accounted for 36% of the caseload of medical examiners, followed by 29% for non-motor vehicular accidents and 15% for motor vehicular accidents. Suicides, homicides, and undetermined/pending accounted for the remainder at 12%, 6%, and 2% respectively of the cases accepted by medical examiners.

The workload of medical examiner offices in Florida slightly decreased when compared with 2006 as illustrated in Chart V. Increasingly, cremation has become a more frequent means of final disposition for bodies in Florida and, accordingly, their review and approval by medical examiners have increased.

## **COMMISSION APPOINTMENTS**

Mark E. Kohl, J.D. was appointed by Governor Crist to the Commission in September 2007 to represent state attorney concerns in the state of Florida. Mr. Kohl was elected to the Office of State Attorney for the 16<sup>th</sup> Judicial Circuit (Monroe County) in 2000 and re-elected in 2004. He received his Juris Doctorate from Nova Law Center in 1984. He joined the 16<sup>th</sup> Judicial Circuit as an Assistant State Attorney in Key West in 1987 and served through 1995. From 1995 to 2000, he practiced privately as a criminal defense attorney. Mr. Kohl replaced State Attorney Bruce H. Colton from the 19<sup>th</sup> Judicial Circuit of Florida on the Commission.

Bruce A. Hyma, M.D. was also appointed to the Commission in September 2007 by Governor Crist. Dr. Hyma has been the District 11 Medical Examiner for Miami-Dade County since 2001. He joined the Miami-Dade Medical Examiner Department in 1987 and in 1988 became an associate medical examiner. Dr. Hyma will represent medical examiner concerns in the state of Florida. He replaced Jon R. Thogmartin, M.D., the District 6 Medical Examiner (Pasco and Pinellas counties) on the Commission.

## DISTRICT MEDICAL EXAMINER APPOINTMENTS AND REAPPOINTMENTS

In 2007, the District Medical Examiners from Districts 8, 9, 10, and 12 were reappointed by the Governor for additional three-year terms:

District 8: William F. Hamilton, M.D.
District 9: Jan C. Garavaglia, M.D.
District 10: Stephen J. Nelson, M.D.
District 12: Russell S. Vega, M.D.

District 14 was termed for reappointment; however, the Commission voted against recommending Dr. Charles F. Siebert for reappointment by the Governor.

## **DISTRICTS 11 AND 13**

Surveys were sent to the constituents of Districts 11 and 13 for information only as those districts fall under a Home Rule Charter. Bruce A. Hyma, M.D. of District 11 (Miami-Dade County) and Vernard I. Adams, M.D. of District 13 (Hillsborough County) continue as District Medical Examiners there.

## **DISTRICT 5**

As of mid-March 2007, Steven C. Cogswell, M.D. resigned as the District 5 Medical Examiner. Dr. Nelson (District 10) temporarily served as the Interim Medical Examiner until Dr. Thogmartin (District 6) assumed responsibility as the Interim District 5 Medical Examiner in mid-2007. The District determined it would be in their best interest to postpone search committee action until some infrastructure changes were made in the office.

#### **DISTRICT 18**

As of October 31, 2006, Robert E. Whitmore, M.D. resigned from his position as the District 18 Medical Examiner. A Search Committee was formed by State Attorney Norman R. Wolfinger and Sajid S. Qaiser, M.D. was selected as the candidate submitted to the Governor for appointment in November 2007.

#### COMMISSION DISCIPLINARY ACTION

On August 9, 2006, an Administrative Complaint was filed against Charles F. Siebert Jr., M.D. (District 14) charging 39 counts of negligence or the failure to perform the duties required of a medical examiner with that level of care or skill which is recognized by reasonably prudent medical examiners as being acceptable under similar conditions or circumstances (s. 406.075(1)(i), F.S.). This complaint was based on the audit of Dr. Siebert's cases which resulted in 35 charges and four charges from complaints from family members of decedents. In January 2007, Dr. Siebert voluntarily entered into a Quality Assurance Plan with the Commission as a settlement to the August 2006 Administrative Complaint. This plan was incorporated into the Final Order filed on February 8, 2007. The Final Order states that Dr. Siebert would submit to a period of direct and indirect casework supervision as long as he served as the District 14 Medical Examiner. Dr. Siebert selected the physician, Barbara C. Wolf, M.D., as his supervisor under this agreement.

Dr. Siebert did not fully cooperate with the February 8, 2007 Final Order. His lack of cooperation with the supervising physician he chose (Barbara C. Wolf, M.D.) was the primary basis for the Commission not recommending Dr. Seibert for reappointment in May 2007.

On June 13, 2007, another Administrative Complaint was filed against Dr. Siebert charging two counts of material misrepresentation of data upon which an opinion or conclusion as a medical examiner is based (s. 406.075(1)(g), F.S.) and two counts of negligence or the failure to perform the duties required of a medical

examiner with that level of care or skill which is recognized by reasonably prudent medical examiners as being acceptable under similar conditions or circumstances (s. 406.075(1)(i), F.S.) in the Martin Lee Anderson death investigation. The misrepresentation charges are based on the observation in the second autopsy that the thyroid gland had not been sectioned and was completely obscured from view by the still intact strap muscles and trachea. Additionally, the second autopsy report stated that the adrenal glands were not sectioned and were still attached to portions of the diaphragm, yet the inner layers of the adrenal cortices and the medullae were described in Dr. Siebert's autopsy report. Autopsy photographs independently verify this. The negligence charges are based on the Commission's position that the circumstances leading up to the death of Mr. Anderson warranted a thorough inspection of the groin region, to include the removal and inspection of the testes. Given the in-custody nature of the death, a detailed subcutaneous dissection of the decedent to determine injuries and bruising not readily apparent also should have been performed. A formal hearing before the Division of Administrative Hearings was scheduled for January 15-16, 2008. Since Dr. Siebert resigned as of December 28, 2007, the Commission no longer had jurisdiction in this matter and the case was dismissed.

## VIOLENT CRIME AND DRUG CONTROL COUNCIL

Through existing partnerships with federal, state, and local law enforcement, the Violent Crime and Drug Control Council (VCDCC) continues to play an integral role in supporting initiatives to protect Florida's citizens, visitors, property and communities. Since the Council's inception in 1993, it has maintained a reputation for initiating and supporting legislation to improve the overall quality of life for the state of Florida and its citizens, especially protecting our children from sexual predators/offenders, cyber crimes, and street gangs. The significant impact of the Council can be realized by the overall financial relief it provides to local and state law enforcement agencies across the state. As a direct result of the Council's 2007 assistance, 71 cases involving 34 different agencies focusing on violent crime, major drug/illicit money laundering, and victim/witness protection and relocation have experienced great success in their investigative efforts.

The Council is composed of 14 members, including a medical examiner representative, which remains vacant awaiting gubernatorial appointment. The Council is routinely briefed on the semi-annual and annual Medical Examiners reports regarding drug-related deaths. In 2007, the Council and Regional Coordinating Teams addressed several topics of interest relating to emerging crime trends, innovative technology, improved investigative techniques, enhanced communication, and advanced training for law enforcement officers and criminal justice agencies.

#### STATE CHILD FATALITY REVIEW COMMITTEE

The State Child Fatality Review Committee reviewed 170 cases in 2007, representing deaths that occurred in 2006 of infants and children less than 18 years of age that had been verified by the Department of Children and Families (DCF) as being related to child abuse or neglect, compared with 94 deaths in 2005. These cases included 99 males and 71 females. 109 of the children were white, 49 black, five Asian-Pacific, six multi-racial, and one of another race. 41% of the children were less than one year of age and 82% were five years old or younger. There had been prior reports to DCF of abuse or neglect in 45% of the cases.

Florida's data continues to parallel national statistics that indicate a prevalence of neglect-related deaths. Out of 170 deaths, 68% were neglect-related, while 32% were abuse-related. 103 deaths were classified as accidental. Drowning continued to be the major cause of accidental child deaths in Florida. Of the 52 drowning cases, 75% occurred in residential pools and all were attributed to inadequate supervision and classified as preventable. There was an increase in the recognition of infant deaths related to the child's sleep environment, with 22 deaths attributed to unsafe sleeping conditions. Twelve children died in motor vehicle crashes. Three died of hyperthermia after having been left unattended in vehicles. This was a

decrease from the ten deaths of children left in vehicles in 2004, and is believed to have resulted from the media attention given to theses deaths and to related criminal prosecutions. 55 of the deaths were classified as homicides. Of these homicides, 76% were children under the age of five years, and 23.5% were killed by inflicted blunt trauma.

The State Child Fatality Review Committee's accomplishments in 2006 included the establishment of local child death review teams available for every county. Additionally, Committee members provided training to over 2,000 child death investigation professionals, including law enforcement, child protection teams, child advocacy centers and the Florida Association of Medical Examiners.

The Committee's 2006 recommendations included the continuation of training professionals and parents in unsafe sleeping environments, drowning prevention and investigations, coping with crying, the role of substance abuse, and death scene investigations. Barbara C. Wolf, M.D., an Associate District 5 Medical Examiner, represents the Medical Examiners Commission on this committee.

## ANNUAL EDUCATIONAL CONFERENCE

The 34<sup>th</sup> Annual Educational Conference was held in St. Petersburg at the Renaissance Vinoy Resort & Golf Club. The conference was hosted by the District 13 (Hillsborough County) Medical Examiners Office and the University of Florida William R. Maples Center for Forensic Medicine. The theme for the conference was BCRNE Incidents: Medical Examiner Issues in Disaster Response Planning. The program consisted of a wide variety of interesting and informative lectures including infection control during a bioterrorism event, postal terrorism, nuclear/radiological incidents, chemical terrorism threats and tours of the FEMORS Disaster Portable Morgue Unit.

#### **METHODOLOGY**

Death statistics in Florida reflect the total number of Certificates of Death recorded in 2007 by local county registrars of Vital Statistics. These include both resident and non-resident deaths. This data was obtained from the Office of Vital Statistics in the Department of Health. Rates related to deaths in this report are medical examiner cases per every 1,000 recorded deaths.

Population estimates (as of April 1, 2008) for the state of Florida were provided by the Finance & Economic Analysis Section of the Executive Office of the Governor. Unless otherwise noted, rates related to population in this report are deaths for every 1,000 residents.

Information concerning autopsy numbers and other workload distribution figures are supplied by the 24 medical examiner districts in their Annual Report Workload Data Forms. These forms are filed annually with the Medical Examiners Commission staff in April or May of each year. (See Tables I and Ia).

TABLE I

2007 District Demographics and Annual Workload Activity Reports

District	Population	Total District Deaths	Natural	Accident: Motor Vehicle	Accident: Non-Motor Vehicle	Suicide	Homicide	Undetermined	Pending	Total Violent Deaths	Fetal Deaths	Human Archaeological Remains	Non-Human Remains	Total Cremation Approvals (CA)	Total Cases Referred to ME	Total Cases Accepted (incl CA)	Cases Referred Minus CA	Cases Accepted Minus CA	Jurisdiction Declined	SIDS	Police Custody or Penal Inst.
	V V	В	ပ	D	E	F	G	I	-	J	×	-	Σ	z	0	۵	σ	~	S	Т	U
																					-
1	707,552	6,030	373	150	262	96	46	10	10	574	1	3	10	2,496	4,730	3,443	2,234	947	1,287	0	10
2	408,742	2,664	149	84	105	38	20	12	0	259	1	2	2	327	1,255	735	928	408	520	0	11
3	163,653	1,509	74	69	47	28	11	6	1	162	0	0	3	598	903	834	305	236	69	0	5
4	1,151,810	9,933	383	244	386	143	160	34	3	970	1	1	36	4,483	6,210	5,836	1,727	1,353	374	3	72
5	1,003,610	11,914	407	171	329	146	32	24	0	702	5	4	1	7,682	9,441	8,791	1,759	1,109	650	2	20
3	1,003,010	11,314	407	171	323	140	32	24	U	702	3	4	1	7,002	3,441	0,791	1,739	1,109	030	2	20
6	1,378,624	16,537	469	251	669	222	89	22	0	1,253	1	1	24	11,171	13,533	12,893	2,362	1,722	640	0	12
7	508,014	5,687	264	113	174	88	24	16	3	418	3	0	3	3,208	4,348	3,890	1,140	682	458	1	2
8	375,112	3,821	211	141	182	60	25	26	5	439	0	1	10	1,858	2,738	2,508	880	650	230	2	83
9	1,371,726	9,280	653	281	335	164	149	34	0	963	3	0	1	5,103	7,868	6,719	2,765	1,616	1,149	6	10
10	707,305	6,746	284	145	168	97	45	14	0	469	3	Ö	11	3,609	4,831	4,362	1,222	753	469	1	7
	, , , , , , ,	-,												-,	,	,	,				
11	2,462,292	18,600	807	346	572	275	256	7	48	1,504	9	9	13	6,989	9,707	9,300	2,718	2,311	407	4	64
12	737,334	8,379	360	95	266	122	48	19	0	550	0	0	0	6,037	7,470	6,947	1,433	910	523	2	10
13	1,192,861	9,617	925	248	549	172	87	27	0	1,083	0	4	35	4,802	7,452	6,810	2,650	2,008	642	8	25
14	292,522	2,719	132	83	89	50	22	2	28	274	2	0	2	583	2,325	989	1,742	406	1,336	0	4
15	1,295,033	13,688	381	228	577	194	108	60	4	1,171	4	0	3	5,824	8,201	7,376	2,377	1,552	825	2	8
16	78,987	574	84	22	59	15	4	1	0	101	0	0	1	442	653	627	211	185	26	0	2
17	1,765,707	14,142	679	244	567	221	121	32	6	1,191	3	0	1	5,874	8,752	7,744	2,878	1,870	1,008	5	6
18	552,109	5,421	278	118	217	104	38	8	1	486	2	0	6	2,956	4,280	3,720	1,324	764	560	0	5
19	594,485	6,040	373	79	266	88	20	1	0	454	2	3	10	3,499	4,812	4,326	1,313	827	486	8	3
20	333,858	2,631	137	51	176	37	14	1	12	291	1	1	11	1,818	2,507	2,246	689	428	261	1	0
21	666,447	6,078	283	165	311	102	73	9	2	662	2	1	0	4,076	7,267	5,021	3,191	945	2,246	1	6
22	164,584	2,186	81	21	44	22	11	4	0	102	1	0	2	1,506	1,962	1,689	456	183	273	0	1
23	342,302	2,490	142	69	69	66	23	0	0	227	0	0	2	1,455	2,061	1,824	606	369	237	4	0
24	425,698	2,291	97	34	68	48	17	7	0	174	1	0	1	1,136	1,643	1,407	507	271	236	1	0
State	18,680,367	168,977	8,026	3,452	6,487	2,598	1,443	376	123	14,479	45	30	188	87,532	124,949	110,037	37,417	22,505	14,912	51	366
		,	-,	-,	-, -	,	, -			, -	-			- /	,	-,,-	- , -	,	,. –	-	

Note: Columns are labeled for easy reference to other tables in report.

TABLE Ia 2007 Workload by Depth of Examination

		Natu	ıral		Α	сс: Мо	tor Ve	h	Ac	c: Non	Motor \	<b>Veh</b>		Suid	cide			Hom	icide	•	Un	dete	rmin	ed		Pen	ding		Tota	Is for Y	ear
District	Autopsied	Body Inspected	Case Investigated only	Total	Autopsied	Body Inspected	Case Investigated only	Total	Autopsied	Body Inspected	Case Investigated only	Total	Autopsied	Body Inspected	Case Investigated only	Total	Autopsied	Body Inspected	Case Investigated only	Total	Autopsied	Body Inspected	Case Investigated only	Total	Autopsied	Body Inspected	Case Investigated only	Total	Autopsied	Body Inspected	Case Investigated only
	В	٩	v	P	٥	4	00	ų			~	-	E	L	0	۵	Ъ	<u>-</u>	\$	+	ם	>	}	×	>	Z	aa	pp	ម	pp	ee
1 2 3 4 5	118 82 50 309 196	21 48 22 66 140	234 19 2 8 71	373 149 74 383 407	116 70 65 179 164	5 11 4 65 6	29 3 0 0 1	150 84 69 244 171	170 68 37 250 189	10 27 10 128 53	82 10 0 8 87	262 105 47 386 329	94 37 28 143 145	2 0 0 0 1	0 1 0 0	96 38 28 143 146	46 18 11 160 32	0 0 0 0	0 2 0 0	46 20 11 160 32	9 12 6 31 23	0 0 0 3 1	1 0 0 0	10 12 6 34 24	8 0 1 3 0	0 0 0 0	2 0 0 0	10 0 1 3 0	561 287 198 1,075 749	38 86 36 262 201	348 35 2 16 159
6 7 8 9 10	231 164 169 376 213	237 99 41 277 63	1 1 1 0 8	469 264 211 653 284	202 100 137 219 123	48 13 4 62 15	1 0 0 0 7	251 113 141 281 145	447 129 86 222 129	210 43 95 113 7	12 2 1 0 32	669 174 182 335 168	222 88 60 158 96	0 0 0 6	0 0 0 0	222 88 60 164 97	89 24 25 148 45	0 0 0 1 0	0 0 0 0	89 24 25 149 45	22 11 23 33 14	0 5 1 1 0	0 0 2 0 0	22 16 26 34 14	0 3 4 0 0	0 0 1 0	0 0 0 0	0 3 5 0	1,213 519 504 1,156 620	495 160 142 460 85	14 3 4 0 48
11 12 13 14 15	745 222 561 47 306	49 138 341 84 72	13 0 23 1 3	807 360 925 132 381	343 86 226 79 216	3 8 21 4 12	0 1 1 0 0	346 95 248 83 228	435 190 364 56 431	46 69 43 32 142	91 7 142 1 4	572 266 549 89 577	272 122 172 50 194	3 0 0 0	0 0 0 0	275 122 172 50 194	256 48 86 22 108	0 0 1 0	0 0 0 0	256 48 87 22 108	6 18 25 2 59	1 1 2 0 1	0 0 0 0	7 19 27 2 60	48 0 0 21 4	0 0 0 7 0	0 0 0 0	48 0 0 28 4	2,105 686 1,434 277 1,318	102 216 408 127 227	104 8 166 2 7
16 17 18 19 20	50 304 154 213 79	34 367 123 129 58	0 8 1 31 0	84 679 278 373 137	22 214 108 79 44	0 29 9 0 7	0 1 1 0 0	22 244 118 79 51	52 390 130 174 80	0 167 81 58 54	7 10 6 34 42	59 567 217 266 176	14 211 102 88 37	1 10 2 0 0	0 0 0 0	15 221 104 88 37	4 121 38 20 14	0 0 0 0	0 0 0 0	4 121 38 20 14	1 28 7 1	0 4 1 0	0 0 0 0	1 32 8 1	0 3 1 0 12	0 2 0 0	0 1 0 0	0 6 1 0 12	143 1,271 540 575 267	35 579 216 187 119	7 20 8 65 42
21 22 23 24 State	158 35 36 61 4.879	125 46 83 36	0 0 23 0	283 81 142 97	160 21 62 32 3.067	5 0 7 1	0 0 0 1	165 21 69 34 3.452	146 38 65 58 4,336	162 5 4 7	3 1 0 3	311 44 69 68 6,487	101 21 66 48 2.569	1 1 0 0	0 0 0 0	102 22 66 48 2.598	73 11 23 17	0 0 0 0	0 0 0 0	73 11 23 17	8 2 0 6	1 2 0 1	0 0 0 0	9 4 0 7	0 0 0 0	2 0 0 0	0 0 0 0	2 0 0 0	646 128 252 222 16,746	296 54 94 45	3 1 23 4

Note: Cases Investigated Only means the body was not viewed by a medical examiner (ME), although the case was certified by an ME.

Columns are labeled for easy reference to other tables in report.

TABLE II

Cases Accepted by Medical Examiners
Related to District Population

Rank	Dist	Autopsies and Other Investigations	Rank	Dist	Cremation Approvals
1 2 3 4 5	16 8 13 3 21	2.342 1.733 1.683 1.442 1.418	1 2 3 4 5	22 12 6 5	9.150 8.188 8.103 7.654 6.315
6 7 8 9	19 14 18 7 1	1.391 1.388 1.384 1.342 1.338	6 7 8 9	21 19 16 20 18	6.116 5.886 5.596 5.445 5.354
11	20	1.282	11	10	5.102
12	6	1.249	12	8	4.953
13	12	1.234	13	15	4.497
14	15	1.198	14	23	4.251
15	9	1.178	15	13	4.026
16	4	1.175	16	4	3.892
17	22	1.112	17	9	3.720
18	5	1.105	18	3	3.654
19	23	1.078	19	1	3.528
20	10	1.065	20	17	3.327
21	17	1.059	21	11	2.838
22	2	0.998	22	24	2.669
23	11	0.939	23	14	1.993
24	24	0.637	24	2	0.800

TABLE III

# Autopsies Related to Total Deaths, Population, and Violent Deaths

		Autopsies/			Autopsies/			Autopsies/
Rank	Dist	Total Deaths	Rank	Dist	Population	Rank	Dist	Violent Deaths
1	16	0.249	1	16	1.810	1	16	1.416
2	13	0.149	2	8	1.344	2	11	1.400
3	8	0.132	3	3	1.210	3	13	1.324
4	3	0.131	4	13	1.202	4	10	1.322
5	9	0.125	5	7	1.022	5	24	1.276
6	11	0.113	6	15	1.018	6	19	1.267
7	4	0.113	7	18	0.978	7	22	1.255
8	2	0.108	8	21	0.969	8	12	1.247
9	21	0.106	9	19	0.967	9	7	1.242
10	14	0.100	10	14	0.947	10	3	1.222
10	14	0.102	10	14	0.547	10	3	1.222
11	20	0.101	11	4	0.933	11	9	1.200
12	23	0.101	12	12	0.930	12	8	1.148
13	18	0.100	13	6	0.880	13	15	1.126
14	24	0.097	14	10	0.877	14	18	1.111
15	15	0.096	15	11	0.855	15	23	1.110
16	19	0.095	16	9	0.843	16	4	1.108
17	19	0.093	17	20	0.843	17	2	1.108
18	10	0.093	18	1	0.793	18	17	1.067
19	7	0.092	19	22	0.733	19	5	1.067
20	, 17	0.090	20	5	0.746	20	14	1.007
20	17	0.030	20	J	0.740	20	17	1.011
21	12	0.082	21	23	0.736	21	1	0.977
22	6	0.073	22	17	0.720	22	21	0.976
23	5	0.063	23	2	0.702	23	6	0.968
24	22	0.059	24	24	0.521	24	20	0.918

TABLE IV

Percent of Medical Examiner Cases Autopsied

District	Natural	Accident: Motor Vehicle	Accident: Non- Motor Vehicle	Suicide	Homicide	Undetermined
1	31.6%	77.3%	64.9%	97.9%	100.0%	90.0%
2	55.0%	83.3%	64.8%	97.4%	90.0%	100.0%
3	67.6%	94.2%	78.7%	100.0%	100.0%	100.0%
4	80.7%	73.4%	64.8%	100.0%	100.0%	91.2%
5	48.2%	95.9%	57.4%	99.3%	100.0%	95.8%
6	49.3%	80.5%	66.8%	100.0%	100.0%	100.0%
7	62.1%	88.5%	74.1%	100.0%	100.0%	68.8%
8	80.1%	97.2%	47.3%	100.0%	100.0%	88.5%
9	57.6%	77.9%	66.3%	96.3%	99.3%	97.1%
10	75.0%	84.8%	76.8%	99.0%	100.0%	100.0%
11	92.3%	99.1%	76.0%	98.9%	100.0%	85.7%
12	61.7%	90.5%	71.4%	100.0%	100.0%	94.7%
13	60.6%	91.1%	66.3%	100.0%	98.9%	92.6%
14	35.6%	95.2%	62.9%	100.0%	100.0%	100.0%
15	80.3%	94.7%	74.7%	100.0%	100.0%	98.3%
16	59.5%	100.0%	88.1%	93.3%	100.0%	100.0%
17	44.8%	87.7%	68.8%	95.5%	100.0%	87.5%
18	55.4%	91.5%	59.9%	98.1%	100.0%	87.5%
19	57.1%	100.0%	65.4%	100.0%	100.0%	100.0%
20	57.7%	86.3%	45.5%	100.0%	100.0%	100.0%
21	55.8%	97.0%	46.9%	99.0%	100.0%	88.9%
22	43.2%	100.0%	86.4%	95.5%	100.0%	0.0%
23	25.4%	89.9%	94.2%	100.0%	100.0%	N/A
24	62.9%	94.1%	85.3%	100.0%	100.0%	85.7%
State	60.8%	88.8%	66.8%	98.9%	99.7%	92.6%

TABLE V
Ranking of Violent Death Rates
(Per Population / 1000)

		Mot Veh Acc/		Non M-V Acc/		Homicides/		Suicides/		Total Violent/
Ranking	Dist	Population	Dist	Population	Dist	Population	Dist	Population	Dist	Population
		•		•		•		•		
1	3	0.422	16	0.747	4	0.139	23	0.193	16	1.279
2	8	0.376	20	0.527	21	0.110	16	0.190	8	1.034
3	14	0.284	6	0.485	9	0.109	18	0.188	21	0.999
4	16	0.279	8	0.485	11	0.104	7	0.173	18	0.965
5	21	0.248	21	0.467	15	0.083	3	0.171	3	0.941
6	7	0.222	13	0.460	14	0.075	14	0.171	20	0.896
7	18	0.214	19	0.447	13	0.073	12	0.165	7	0.844
8	1	0.212	15	0.446	18	0.069	6	0.161	1	0.837
9	4	0.212	18	0.393	17	0.069	8	0.160	14	0.820
10	13	0.208	1	0.370	3	0.067	21	0.153	13	0.820
11	2	0.206	12	0.361	23	0.067	15	0.150	6	0.810
12	10	0.205	7	0.343	22	0.067	19	0.148	15	0.774
13	9	0.205	4	0.335	8	0.067	5	0.145	19	0.764
14	23	0.202	5	0.328	12	0.065	13	0.144	4	0.763
15	6	0.182	17	0.321	1	0.065	10	0.137	5	0.730
16	15	0.176	14	0.304	6	0.065	1	0.136	12	0.730
17	5	0.170	3	0.287	10	0.064	22	0.134	2	0.719
18	20	0.153	22	0.267	16	0.051	17	0.125	17	0.684
19	11	0.141	2	0.257	2	0.049	4	0.124	9	0.681
20	17	0.138	9	0.244	7	0.047	9	0.120	22	0.626
21	19	0.133	10	0.238	20	0.042	24	0.113	11	0.598
22	12	0.129	11	0.232	24	0.040	11	0.112	23	0.587
23	22	0.128	23	0.202	19	0.034	20	0.111	10	0.533
24	24	0.080	24	0.160	5	0.032	2	0.093	24	0.324

TABLE VI
Ranking of Districts by Number of Violent Deaths

			_
	Violent		Geographical Area of Florida
Rank	Deaths	District	with Population Ranking (#)
1	1,504	11	Miami (#1)
2	1,253	6	St. Petersburg (#3)
3	1,191	17	Ft. Lauderdale (#2)
4	1,171	15	Palm Beach (#5)
5	1,083	13	Tampa (#6)
6	970	4	Jacksonville (#7)
7	963	9	Orlando (#4)
8	702	5	Leesburg (#8)
9	662	21	Ft. Myers (#12)
10	574	1	Pensacola (#10)
11	550	12	Sarasota (#9)
12	486	18	Melbourne (#14)
13	469	10	Lakeland (#11)
14	454	19	Ft. Pierce (#13)
15	439	8	Gainesville (#18)
	440	_	D
16	418	7	Daytona Beach (#15)
17	291	20	Naples (#20)
18	274	14	Panama City (#21)
19	259	2	Tallahassee (#17)
20	227	23	St. Augustine (#19)
04	474	0.4	Careford (#4C)
21	174	24	Sanford (#16)
22	162	3	Live Oak (#23)
23	102	22	Port Charlotte (#22)
24	101	16	Florida Keys (#24)
State	14,479		

TABLE VII
District Death Rates as Related to
Autopsy Rates

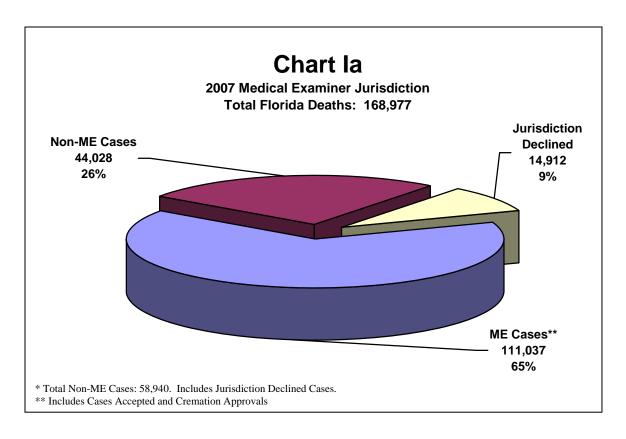
	Deaths/	Autopsies/	Autopsies/
Dist	Population	Total Deaths	Population
Dist	i opulation	Total Deaths	i opulation
1	0.85%	0.093	0.793
2	0.65%	0.108	0.702
3	0.92%	0.131	1.210
4	0.86%	0.108	0.933
5	1.19%	0.063	0.746
6	1.20%	0.073	0.880
7	1.12%	0.091	1.022
8	1.02%	0.132	1.344
9	0.68%	0.125	0.843
10	0.95%	0.092	0.877
44	0.700/	0.440	0.055
11	0.76%	0.113	0.855
12	1.14%	0.082	0.930
13	0.81%	0.149	1.202
14	0.93%	0.102	0.947
15	1.06%	0.096	1.018
16	0.73%	0.249	1.810
17	0.80%	0.090	0.720
18	0.98%	0.100	0.978
19	1.02%	0.095	0.967
20	0.79%	0.101	0.800
21	0.91%	0.106	0.969
22	1.33%	0.059	0.778
23	0.73%	0.101	0.736
24	0.54%	0.097	0.521
State	0.90%	0.099	0.896

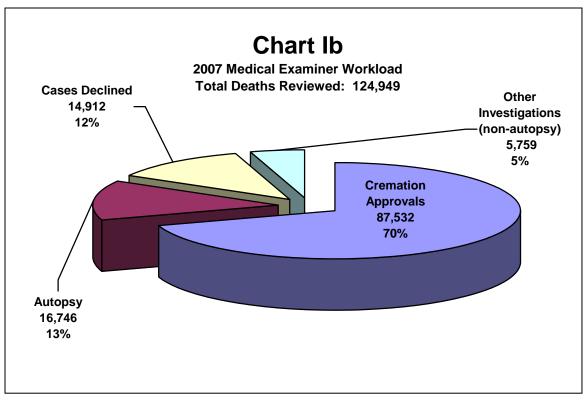
**TABLE VIII** Fifteen Year Comparison of SIDS Deaths Dist State

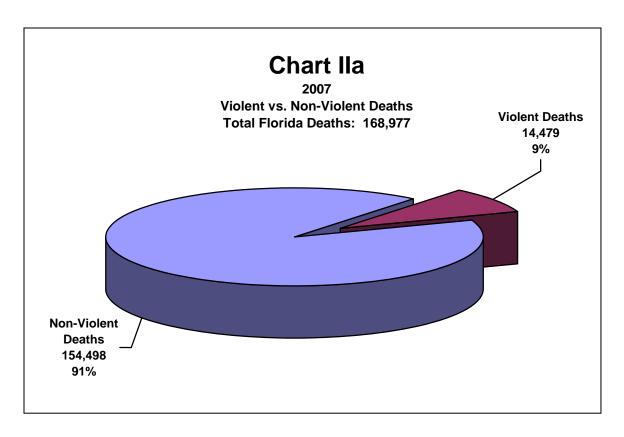
TABLE IX

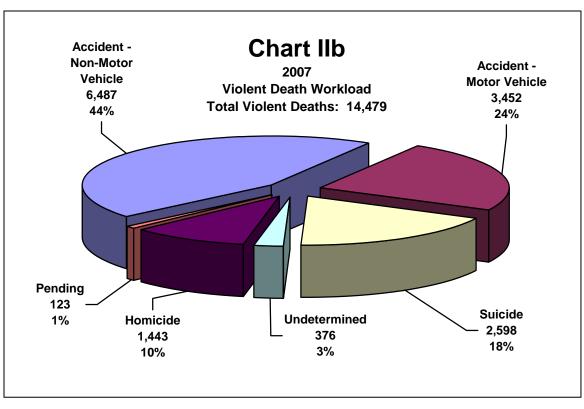
Fifteen Year Comparison of Violent Death Rates

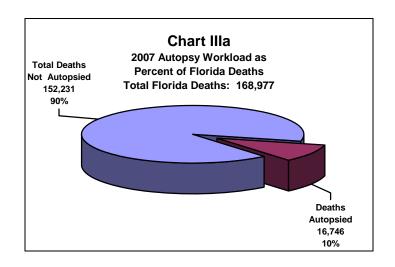
Dist	1993	1994	1995	1996	1997	1998	1999	2000	2001	2002	2003	2004	2005	2006	2007
1	0.592	0.581	0.564	0.597	0.583	0.574	0.517	0.576	0.664	0.714	0.763	0.787	0.867	0.831	0.811
2	0.666	0.615	0.634	0.615	0.541	0.572	0.554	0.688	0.530	0.621	0.359	0.560	0.736	0.640	0.634
3	0.832	0.802	0.689	0.670	0.723	0.681	0.660	0.749	0.690	0.976	0.773	0.848	0.981	0.910	0.990
4	0.628	0.638	0.613	0.609	0.589	0.598	0.620	0.634	0.703	0.740	0.743	0.793	0.802	0.792	0.842
5	0.739	0.676	0.685	0.618	0.648	0.702	0.587	0.702	0.784	0.796	0.755	0.711	0.792	0.782	0.699
6	0.574	0.565	0.644	0.582	0.615	0.597	0.642	0.647	0.721	0.766	0.805	0.846	0.825	0.893	0.909
7	0.728	0.673	0.663	0.626	0.716	0.705	0.724	0.652	0.670	0.814	0.769	0.838	0.867	0.810	0.823
8	0.780	0.694	0.743	0.698	0.696	0.718	0.672	0.733	0.705	0.802	0.947	0.905	1.072	1.049	1.170
9	0.584	0.639	0.669	0.657	0.582	0.691	0.664	0.621	0.655	0.615	0.617	0.695	0.730	0.721	0.702
10	0.645	0.538	0.626	0.578	0.604	0.590	0.614	0.622	0.641	0.669	0.665	0.788	0.569	0.764	0.663
11	0.811	0.705	0.730	0.720	0.684	0.670	0.648	0.598	0.585	0.615	0.586	0.584	0.608	0.621	0.611
12	0.523	0.500	0.584	0.599	0.547	0.557	0.559	0.627	0.634	0.554	0.689	0.731	0.763	0.753	0.746
13	0.738	0.776	0.783	0.729	0.743	0.793	0.818	0.795	0.797	0.896	0.879	0.847	0.864	0.908	0.908
14	0.694	0.658	0.748	0.744	0.603	0.767	0.669	0.847	0.884	0.863	0.891	0.844	0.845	0.927	0.937
15	0.610	0.651	0.614	0.641	0.623	0.651	0.659	0.660	0.700	0.691	0.789	0.774	0.792	0.833	0.904
16	0.881	0.960	0.815	0.943	1.003	0.909	1.126	0.741	1.464	1.085	1.242	1.120	1.226	1.180	1.279
17	0.628	0.597	0.613	0.636	0.638	0.596	0.625	0.544	0.609	0.649	0.641	0.646	0.693	0.666	0.675
18	0.597	0.527	0.640	0.618	0.576	0.595	0.583	0.701	0.750	0.888	0.872	0.848	1.002	0.981	0.880
19	0.622	0.686	0.677	0.604	0.575	0.650	0.622	0.675	0.858	0.867	0.897	0.951	0.827	0.835	0.764
20	0.802	0.731	0.815	0.736	0.890	0.787	0.797	0.704	0.756	0.836	0.838	0.865	0.941	0.946	0.872
21	0.782	0.868	0.772	0.822	0.834	0.874	0.927	0.912	0.956	0.941	0.929	1.082	1.113	1.047	0.993
22	0.559	0.368	0.556	0.518	0.442	0.394	0.497	0.551	0.505	0.485	0.507	0.682	0.669	0.605	0.620
23	0.717	0.653	0.723	0.625	0.759	0.738	0.735	0.723	0.630	0.694	0.680	0.695	0.649	0.624	0.663
24	0.289	0.284	0.278	0.334	0.370	0.459	0.342	0.318	0.299	0.335	0.385	0.357	0.335	0.081	0.409
State	0.668	0.635	0.657	0.643	0.636	0.652	0.647	0.647	0.682	0.715	0.721	0.748	0.772	0.773	0.775

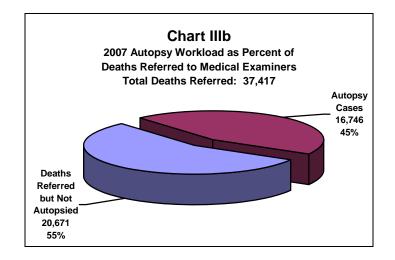


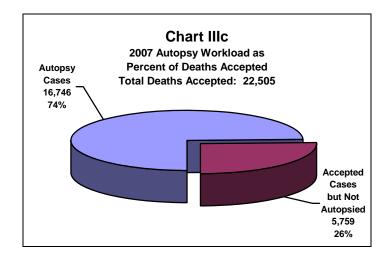


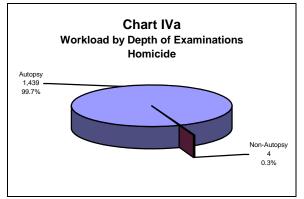


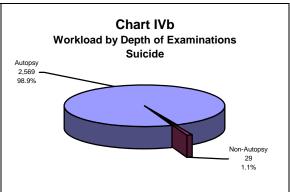


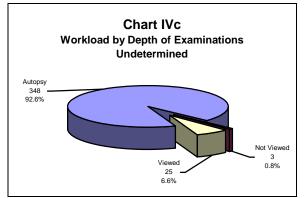


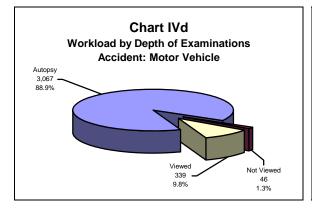


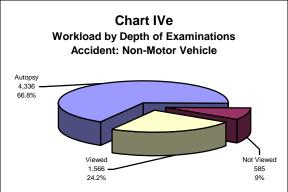


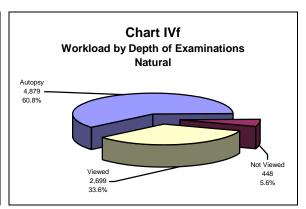


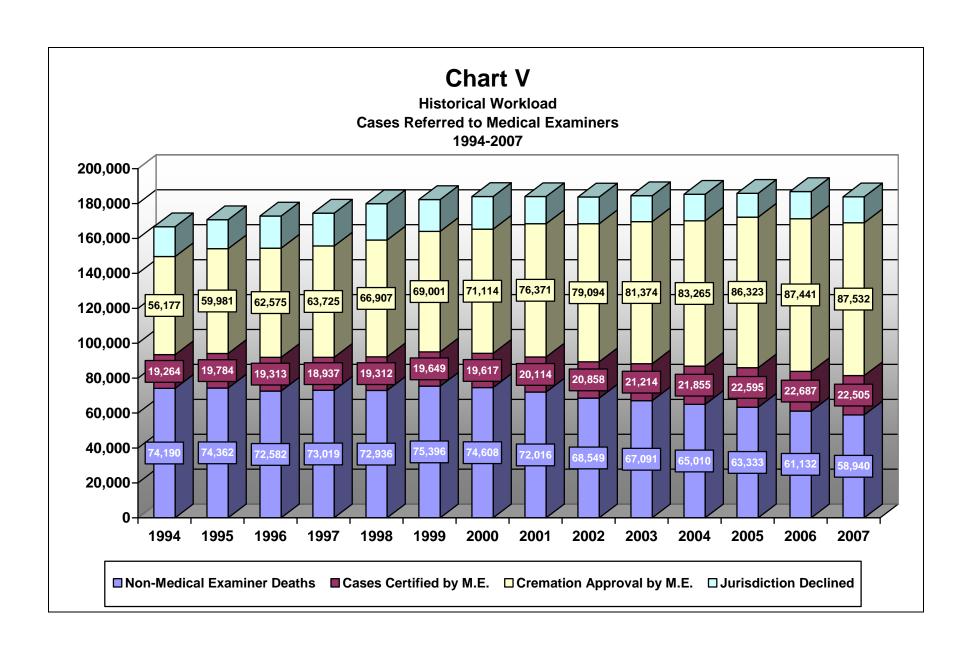












## MEDICAL EXAMINERS COMMISSION

## Stephen J. Nelson, M.A., M.D.

Chairman

District 10 Medical Examiner 1021 Jim Keene Boulevard Winter Haven, Florida 33880 (863) 298-4600

FAX: (863) 298-5264

e-mail: StephenNelson@polk-county.net

## Bruce A. Hyma, M.D.

District 11 Medical Examiner Number One on Bob Hope Road Miami, Florida 33136-1133 (305) 545-2425

FAX: (305) 545-2412

e-mail: bahyma@miamidade.gov

## Honorable Grady C. Judd, Jr.

Sheriff, Polk County 455 North Broadway Avenue Bartow, Florida 33830-3916 (863) 534-6647

FAX: (863) 534-6390

e-mail: gjudd@polksheriff.org

#### Mariana Caballero

Funeral Director Stewart Enterprises Post Office Box 141418 Miami, Florida 33114 (305) 221-8282

FAX: (305) 551-8608

e-mail: mcaballero@stewartenterprises.com

#### Kenneth T. Jones

Deputy State Registrar Office of Vital Statistics Representative Post Office Box 210 Jacksonville, Florida 32231 (904) 359-6900 xt. 1001 FAX: (904) 359-6931

e-mail: Ken\_Jones@doh.state.fl.us

### Honorable Mark E. Kohl, J.D.

State Attorney, 16th Judicial Circuit 530 Whitehead Street, Suite 201 Key West, Florida 33040-6547 (305) 292-3400

FAX: (305) 294-7707

e-mail: markkohl@keyssao.org

## Robert J. Krauss, J.D.

Chief - Assistant Attorney General Bureau Chief, Tampa Criminal Appeals 3507 East Frontage Road, Suite 200 Tampa, Florida 33607-7013

(813) 287-7900 FAX: (813) 281-5500

e-mail: bob.krauss@myfloridalegal.com

#### Vacant

**County Commissioner Representative** 

#### Vacant

**Public Defender Representative** 

#### **STAFF**

Medical Examiners Commission Florida Department of Law Enforcement 2331 Phillips Road (32308) Post Office Box 1489 Tallahassee, Florida 32302 (850) 410-8600 FAX: (850) 410-8621 Bureau Chief Vickie Marsey (410-8600) vickiemarsey@fdle.state.fl.us

Government Analyst II Doug Culbertson (410-8609) dougculbertson@fdle.state.fl.us

Government Analyst I Branch Ocampo (410-8608) branchocampo@fdle.state.fl.us

Administrative Assistant Debbie Turvaville (410-8610) debbieturvaville@fdle.state.fl.us

## FLORIDA DISTRICT MEDICAL EXAMINERS

#### District 1 Andrea N. Minyard, M.D.

5151 North 9th Avenue Pensacola, Florida 32504 Dir of Ops Jeff Martin (850) 416-7200 FAX: (850) 416-6475 e-mail: anminyard@aol.com

## District 2

## David T. Stewart, M.D.

Post Office Box 14389 Tallahassee, Florida 32317 ME Secretary Susan Merritt (850) 942-7473 FAX: (850) 942-6622 e-mail: stew@polaris.net

**District 3**Dixie Co. ME Service by Dt. 8 Madison Co. ME Service by Dt. 2 Remaining Co.'s Service by Dt. 4

#### District 4 Margarita Arruza, M.D.

2100 Jefferson Street Jacksonville, Florida 32206 Forensic Adminis Terri McCrackin (904) 630-0977 FAX: (904) 630-0964 e-mail: MArruza@coj.net

## District 5

#### Jon R. Thogmartin, M.D. Interim Medical Examiner

809 Pine Street Leesburg, Florida 34748 Interim Dir of Ops Bill Pellan (352) 326-5961 FAX: (352) 365-6438 email: bill.pellan@marioncountyfl.orc

#### District 6 Jon R. Thogmartin, M.D.

10900 Ulmerton Road Largo, Florida 33778 Chief Inv Damon Breton (727) 582-6800 FAX: (727) 582-6820 e-mail: dbreton@co.pinellas.fl.us

## District 7

#### Marie A. Herrmann, M.D.

1360 Indian Lake Road Daytona Beach, FL 32124-1001 Dir of Ops Barry Appleby (386) 258-4060 FAX: (386) 258-4061 e-mail: bappleby@co.volusia.fl.us

#### District 8 William F. Hamilton, M.D.

606 S.W. 3rd Avenue Gainesville, Florida 32601 Dir of Ops Larry Bedore (352) 733-0340 FAX: (352) 371-3291 e-mail: bedore@pathology.ufl.edu

#### District 9 Jan C. Garavaglia, M.D.

1401 Lucerne Terrace Orlando, Florida 32806 Forensic Coord. Sheri Blanton (407) 836-9400 FAX:(407) 836-9450

## e-mail: Sheri.Blanton@ocfl.net

## District 10

### Stephen J. Nelson, M.A., M.D.

1021 Jim Keene Boulevard Winter Haven, Florida 33880 Ofc Mgr Sheli Wilson (863) 298-4600 FAX:(863) 298-5264 e-mail: StephenNelson@polk-county.nel

#### District 11

#### Bruce A. Hyma, M.D.

Number One on Bob Hope Road Miami, Florida 33136-1133 Dir of Ops Larry Cameron (305) 545-2400 FAX: (305) 545-2412 e-mail: BAHyma@MiamiDade.goi

## District 12

#### Russell S. Vega, M.D. 2001 Siesta Drive, Suite 302

Sarasota, Florida 34239 Dir of Ops Pamela Simpson (941) 361-6909 FAX: (941) 361-6914 email: rvega@fldist12me.com

#### District 13

## Vernard I. Adams, M.D.

401 South Morgan Street Tampa, Florida 33602 Dir of Ops Richard L. Bailey (813) 272-5342 FAX: (813) 272-6268 e-mail: adamsv@hillsboroughcounty.org

#### District 14

## Michael Hunter, M.D.

Interim Medical Examiner 3737 Frankford Avenue Panama City, Florida 32405 ME Secretary June Williams (850) 747-5740 FAX: (850) 747-5745 e-mail: dist14@gmail.com

## District 15

## Michael D. Bell, M.D.

3126 Gun Club Road West Palm Beach, Florida 33406 Mgr MEO Ops. Anthony Mead (561) 688-4575 FAX: (561) 688-4588 e-mail: mbell@pbcgov.com

#### District 16

# Michael Hunter, M.D. Interim Medical Examiner

56639 Overseas Highway Marathon, Florida 33050 (305) 743-8542 FAX: (305) 743-8543

e-mail: dist14@gmail.com

## District 17

## Joshua A. Perper, M.D., LL.B.

5301 S.W. 31st Avenue Ft. Lauderdale, Florida 33312 Div Admin Asst Sherri Baker (954) 327-6500 FAX: (954) 327-6580 e-mail: jperper@broward.org

#### District 18

#### Sajid S. Qaiser, M.D.

Interim Medical Examiner 1750 Cedar Street Rockledge, Florida 32955 Program Manager Nancy Slater (321) 633-1981 FAX: (321) 633-1986 e-mail: sajid.qaiser@brevardcounty.us

#### District 19

#### Roger E. Mittleman, M.D.

2500 South 35th Street Ft. Pierce, Florida 34981 Admin Mgr Lydia Cason (772) 464-7378 FAX: (772) 464-2409 e-mail: Lcason@ircc.edu

## District 20

#### Marta U. Coburn, M.D.

3838 Domestic Avenue Naples, Florida 34104 Investigator Maribel DeArmas (239) 434-5020 FAX: (239) 434-5027 e-mail: naplesme@colliergov.net

## District 21

## Rebecca A. Hamilton, M.D.

70 Danley Drive Ft. Myers, Florida 33907 Admin Mgr Patti Wheaton (239) 277-5020 FAX: (239) 277-5017 e-mail: pwheaton@leegov.com

#### District 22

## Riazul H. Imami, M.D., Ph.D.

18130 Paulson Drive Pt. Charlotte, Florida 33954 Office Mgr Penny Fulton (941) 625-1111 FAX: (941) 627-0995 e-mail: ai786@aol.com

#### District 23

#### Terrence R. Steiner, M.D.

4501 Avenue A St. Augustine, Florida 32095 Office Mgr Koni Rogers (904) 209-0820 FAX: (800) 255-8617 e-mail: medex23@co.st-johns.fl.us

#### District 24

ME Services provided by District 7

## FLORIDA ASSOCIATE MEDICAL EXAMINERS

#### District 1

Cameron F. Snider, M.D. (Michael D. Bell, M.D.) (Wilson A. Broussard, M.D.) (Frederick P. Hobin, M.D.)

#### District 2

Anthony J. Clark, M.D.
David E. Craig, M.D.
David J. Dolson, M.D.
Lynn H. Dolson, M.D.
Lisa M. Flannagan, M.D.
Jerry L. Harris, M.D.
John P. Mahoney, M.D.
Charles F. Manning, M.D.
Margaret Havens Neal, M.D.
L. Stephen Sarbeck, M.D.
Stephen L. Sgan, M.D.
Benjamin M. Turner, M.D.
Thomas P. Wood, M.D.

#### District 3

Dixie Co. ME Service by Dist. 8 Madison Co. ME Service by Dist. 2 Remaining Co.'s Service by Dist. 4

#### District 4

Jessie C. Giles, M.D. Aurelian Nicolaescu, M.D. Valerie J. Rao, M.D. E. Hunt Scheuerman, M.D.

#### District 5

Wendy A. Lavezzi, M.D.
Barbara C. Wolf, M.D.
(Susan S. Ignacio, M.D.)
(Wayne D. Kurz, M.D.)
(Noel A. Palma, M.D.)
(Mark J. Shuman, M.D.)
(Christopher I. Wilson, M.D.)

### District 6

Susan S. Ignacio, M.D. Wayne D. Kurz, M.D. Noel A. Palma, M.D. Christopher I. Wilson, M.D. (Wilson A. Broussard, M.D.) (Wendy A. Lavezzi, M.D.) (Stephen J. Nelson, M.D.)

#### District 7

Predrag Bulic, M.D. (Frederick P. Hobin, M.D.)

#### District 8

Martha J. Burt, M.D.
James M. Crawford, M.D., Ph.D.
William H. Donnelly, M.D.
Carolyn M. Hopkins, M.D.
(Charles A. Diggs, M.D.)
(Wendy A. Lavezzi, M.D.)
(Roger E. Mittleman, M.D.)
(Stephen J. Nelson, M.D.)
(Christena L. Robers, M.D.)
(Terrence R. Steiner, M.D.)
(Barbara C. Wolf, M.D.)

#### District 9

Marie H. Hansen, M.D.
Sara H. Irrgang, M.D.
Joshua D. Stephany, M.D.
Gary L. Utz. M.D.
(Wendy Lavezzi, M.D.)
(George D. Leidel, M.D.)
(Stephen J. Nelson, M.D.)
(Sajid Qaiser, M.D.)
(Jon R. Thogmartin, M.D.)
(Vera Volnikh, M.D.)
(Barbara Wolf, M.D.)

#### District 10

Vera Volnikh, M.D.
(Jay S. Barnhart, M.D.)
(Charles A. Diggs, M.D.)
(Susan S. Ignacio, M.D.)
(Wayne D. Kurz, M.D.)
(Roger E. Mittleman, M.D.)
(Noel A. Palma, M.D.)
(Jon R. Thogmartin, M.D.)
(Christopher I. Wilson, M.D.)

George D. Leidel, M.D.

#### District 11

David Fintan Garavan, M.D.
Chester S. Gwin, M.D.
Kenneth D. Hutchins, M.D.
Emma O. Lew, M.D.
Erik K. Mont, M.D.
Eva Gyori Schiff, M.D.
Mark J. Shuman, M.D.
Allecia M. Wilson, M.D.
(Manfred Borges, M.D.)
(Stephen J. Cina, M.D.)
(Marta Coburn, M.D.)
(Lance G. Davis, M.D.)
(Boiko G. Iouri, M.D., PhD.)
(Gertrude M. Juste, M.D.)
(Joshua A. Perper, M.D.)

#### District 12

Wilson A. Broussard, M.D. Suzanne R. Utley-Bobak, M.D. (Laura S. Hair, M.D.) (Frederick P. Hobin, M.D.) (Robert R. Pfalzgraf, M.D.) (Daniel L. Schultz, M.D.)

#### District 13

Leszek Chrostowski, M.D. Laura S. Hair, M.D. Jacqueline A. Lee, M.D. Daniel L. Schultz, M.D.

## District 14

(Andrea N. Minyard, M.D.) (Cameron F. Snider, M.D.)

### District 15

Stuart M. Graham, M.D.
Reinhard W. Motte, M.D.
Linda R. O'Neil, M.D.
Jennifer Park, D.O.
(Iouri G. Boiko, M.D., Ph.D.)
(Stephen J. Cina, M.D.)
(Lance Davis, M.D.)
(Charles A. Diggs, M.D.)
(Gertrude M. Juste, M.D.)
(Roger E. Mittleman, M.D.)
(Erik K. Mont, M.D.)
(Mark J. Shuman, M.D.)

#### District 16

Mark J. Shuman, M.D. Zhiming Li, M.D. (Kenneth Hutchins, M.D.) (Bruce A. Hyma, M.D.) (Emma O. Lew, M.D.) (Erik K. Mont, M.D.)

#### District 17

Iouri G. Boiko, M.D., Ph.D. Stephen J. Cina, M.D. Lance G. Davis, M.D. Gertrude M. Juste, M.D. (Satish Chundru, D.O.) (Ray Fernandez, M.D.) (Kenneth Hutchins, M.D.) (Bruce A. Hyma, M.D.) (Emma O. Lew, M.D.) (Erik K. Mont, M.D.) (Mark J. Shuman, M.D.)

#### District 18

Krzysztof Podjaski, M.D. (Charles A. Diggs, M.D.) (Felipe E. Dominguez, M.D.) (Roger E. Mittleman, M.D.)

#### District 19

Jay S. Barnhart, M.D.
Charles A. Diggs, M.D.
(Michael D. Bell, M.D.)
(Stuart M. Graham, M.D.)
(Frederick P. Hobin, M.D.)
(Stephen J. Nelson, M.D.)
(Linda R. O'Neil, M.D.)
(Mark J. Shuman, M.D.)
(Sajid Qaiser, M.D.)

#### District 20

Manfred Borges, Jr., M.D. (Rebecca A. Hamilton, M.D.)

#### District 21

Robert Pfalzgraf, M.D. (Wendolyn Sneed, M.D.)

#### District 22

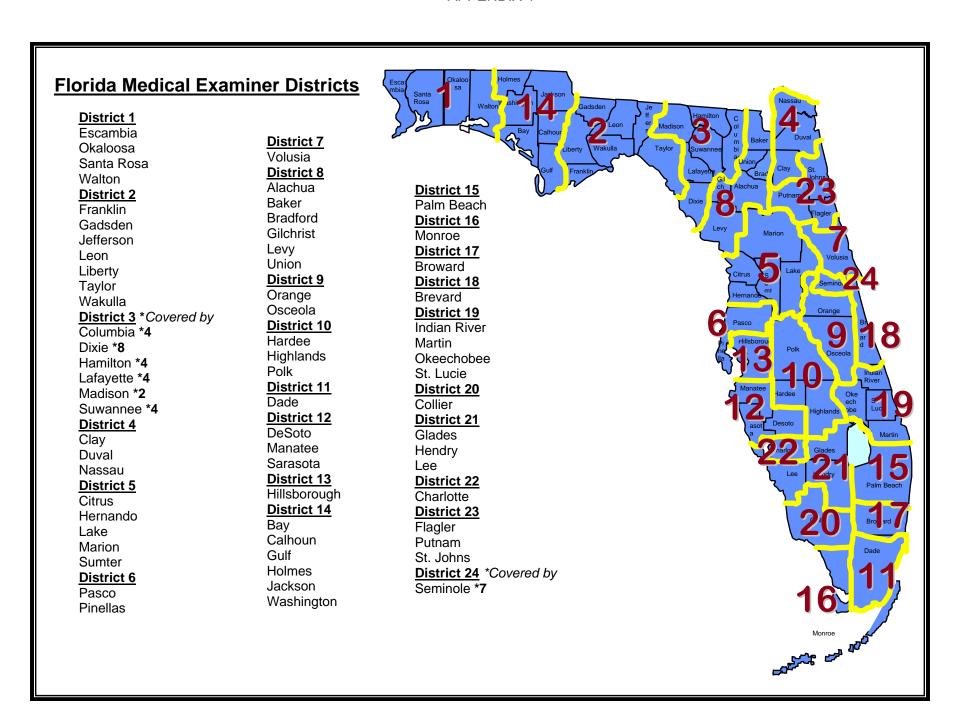
Daniel L. Schultz, M.D. Peter H. K. Tan, M.D. (Manfred Borges, Jr., M.D.)

#### District 23

Wendy Ann Stroh, D.O. (Frederick P. Hobin, M.D.)

#### District 24

(ME Services Covered by Dist. 7)



## **MEDICAL EXAMINERS COMMISSION**

REPRESENTING	COMMISSIONER	APPOINTMENT	REAPPOINTMENT	TERM
Medical Examiners	Stephen J. Nelson, M.A., M.D.	1998	2000 / 2004	2008
Wedical Examiners	Bruce A. Hyma, M.D.	2007	2011	2015
State Attorneys	Mark E. Kohl, J.D.	2007	2011	2015
Public Defenders	Vacant	-	-	-
County Commissions	Vacant	-	-	-
Sheriffs	Grady C. Judd, Jr.	2005	2009	2013
Funeral Home Industry	Mariana Caballero	2000	2004	2008
Attorney General	Robert J. Krauss, J.D.	Standing	g appointment with	no term
Department of Health	Kenneth T. Jones Standing appointment with no term			no term

# DISTRICT MEDICAL EXAMINER THREE YEAR TERM SCHEDULES

DISTRICT		NEXT THREE TERM YEARS	
1	2009	2012	2015
2	2009	2012	2015
3	2009	2012	2015
4	2009	2012	2015
5	2009	2012	2015
6	2009	2012	2015
7	H	ome Rule Authority Began 199	97
8	2010	2013	2016
9	2010	2013	2016
10	2010	2013	2016
11	H	ome Rule Authority Began 199	92
12	2010	2013	2016
13	H	ome Rule Authority Began 199	92
14	2010	2013	2016
15	H	ome Rule Authority Began 199	93
16	2008	2011	2014
17	2008	2011	2014
18	2008	2011	2014
19	2008	2011	2014
20	2008	2011	2014
21	2008	2011	2014
22	2008	2011	2014
23	2008	2011	2014
24	2008	2011	2014

